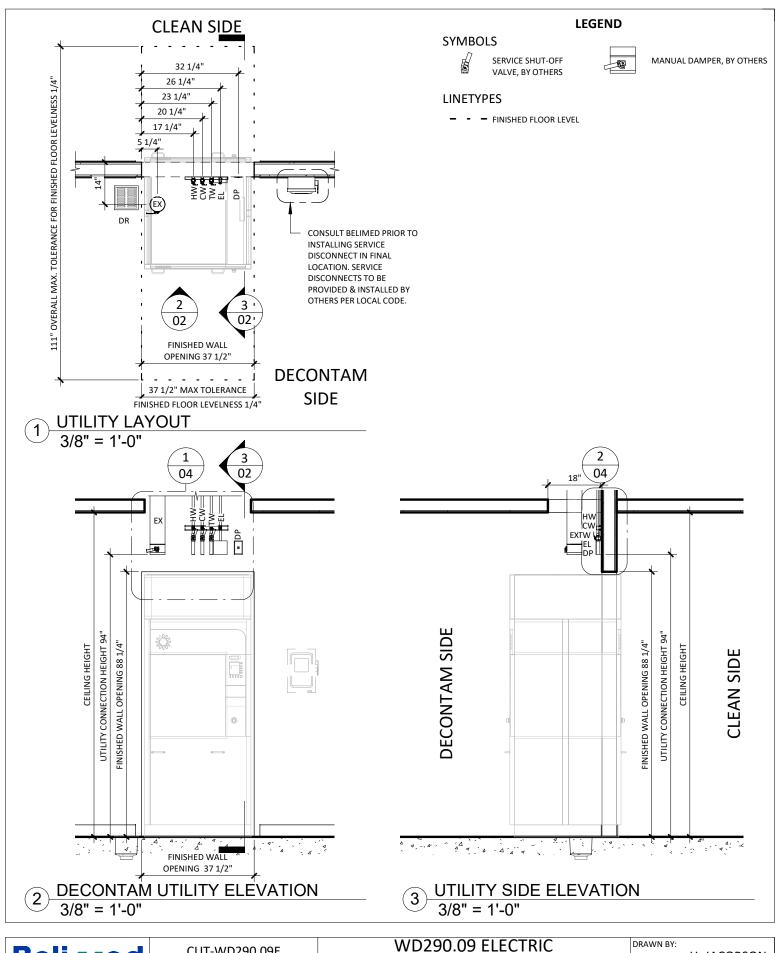
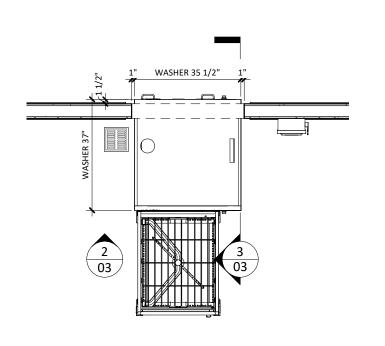
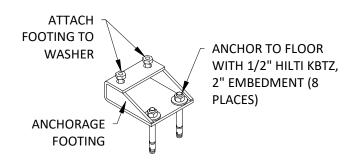


Beli _/ ued	CUT-WD290.09E	WD290.09 ELECTRIC	DRAWN BY:	JACOBSON
Delivied	REV: L	WASHER/DISINFECTOR	SCALE:	
Infection Control	NLV. L	TYPICAL INSTALLATION OF AN ELECTRIC WD290.09E		N.T.S.
8351 Palmetto Commerce Parkway • Suite 101 Ladson, SC 29456 TEL: (800) 457-4117 WWW.BELIMED.COM	3D VIEW	WASHER/DISINFECTOR	DATE: 5/3/2023	PAGE: 01 OF 05

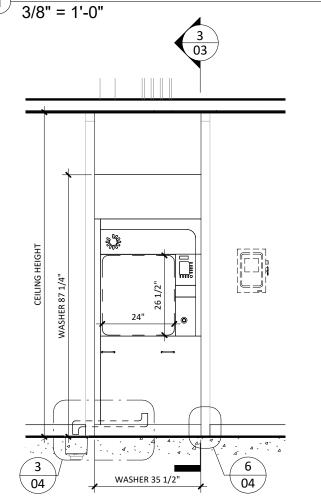


Beli _/ ued	CUT-WD290.09E	WD290.09 ELECTRIC	DRAWN BY:	JACOBSON
Delivied		WASHER/DISINFECTOR	SCALE:	37.0020011
Infection Control	REV: L	TYPICAL SITE PREPARATION OF A WD290E		3/8" = 1'-0"
8351 Palmetto Commerce Parkway • Suite 101 Ladson, SC 29456 TEL: (800) 457-4117 WWW.BELIMED.COM	TECHNICAL DRAWING	WASHER/DISINFECTOR	DATE: 5/3/2023	PAGE: 02 OF 05

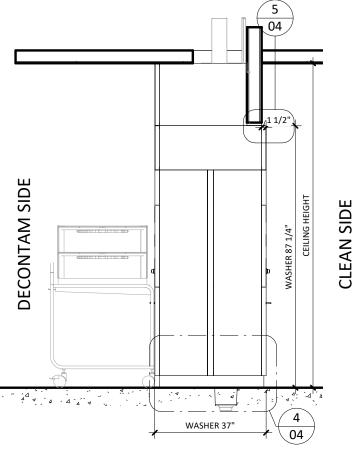




1 EQUIPMENT LAYOUT



4 WD290 TYPICAL SEISMIC ATTACHMENT 1 1/2" = 1'-0"



DECONTAM EQUIP. ELEV

3/8" = 1'-0"

3 EQUIPMENT SIDE ELEV.

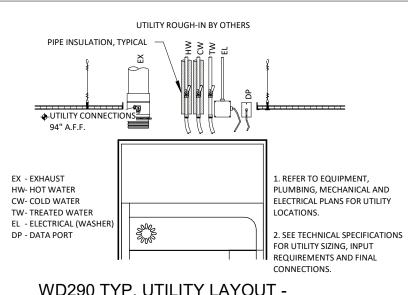
3/8" = 1'-0"

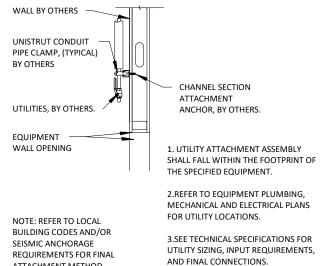
Beli/ued	
Infection Control	
8351 Palmetto Commerce Parkway • Suite 101 Ladson, SC 29456 TEL: (800) 457-4117 WWW.BELIMED.COM	

CUT-WD290.09E	
REV: L	
TECHNICAL DRAWING	

WD290.09 ELECTRIC	
WASHER/DISINFECTOR	
TYPICAL EQUIPMENT LAYOUT OF A WD290E	
WASHER/DISINFECTOR	

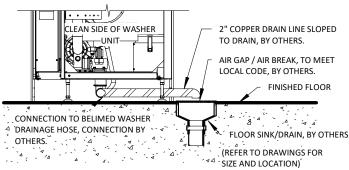
DRAWN BY:	
H.	JACOBSON
SCALE:	
P	As indicated
DATE:	PAGE:
5/3/2023	03 of 05
A	As indicated PAGE: 03 OF 05

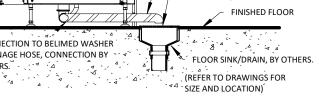




WD290 TYP. UTILITY LAYOUT -**ELECTRIC** 1/2" = 1'-0"

TYP. UTILITY ATTACHMENT - WALL 1/2" = 1'-0"





(REFER TO DRAWINGS FOR SIZE AND LOCATION) TYPICAL SIDE VIEW - WASHER DRAIN DETAIL 1/2" = 1'-0"

ATTACHMENT METHOD

CLEAN SIDE OF

WASHER UNIT 2" COPPER DRAIN LINE

SLOPED TO DRAIN, BY

AIR GAP / AIR BREAK,

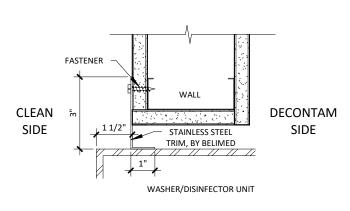
BY OTHERS.

TO MEET LOCAL CODE,

FLOOR SINK DRAIN, BY OTHERS.

OTHERS.

WD - TYP. WASHER DRAINPIPE **ASSEMBLY** 1/2" = 1'-0"



SS. TRIM, BY BELIMED EDGE OF FINISHED WALL OPENING, BY OTHERS WALL, BY OTHERS BELIMED EQUIPMENT BASE COPING. BY OTHERS TRIM 3" (NO COPING)

TRIM ATTACHMENT - 290E 3" = 1'-0"

BASE COPING AT WALL OPENING 1" = 1'-0"



CUT-WD290.09E REV: L TYPICAL DETAILS

WD290.09 ELECTRIC WASHER/DISINFECTOR TYPICAL INSTALLATION OF A WD290.09E ELECTRIC

WASHER/DISINFECTOR

DRAWN BY: H. JACOBSON SCALE: As indicated DATE: 5/3/2023 04 of 05

DIRTY SIDE OF

WASHER UNIT

FINISHED FLOOR

CONNECTION TO BELIMED WASHER

DRAINAGE HOSE, CONNECTION BY.

OTHERS.

WD290E WASHER/DISINFECTOR - TECHNICAL SPECIFICATIONS **REQUIRED INPUTS** Final Utility Conn. By: Connection Symbol Description Value **Utility Notes** Method Others **Belimed** Utility: **Hot Water** For required water quality specifications, Connection Size/Type: 3/4 inch MNPT refer to Belimed document "MeTa Water Min: 29 Max: 87 psig HW X Pressure: Flex Requirement EN-US" Peak Consumption: 10.6 gal/min Min: 16 Max: 18.2 gal *Consumption per Load: **Cold Water** For required water quality specifications, Connection Size/Type: 3/4 inch MNPT refer to Belimed document "MeTa Water **CW** Min: 29 Max: 87 psig X Pressure: Flex Requirement EN-US" 10.6 gal/min Peak Consumption: *Consumption per Load: Min: 8.0 Max: 9.1 gal **Treated Water** Utility: For required water quality specifications, Connection Size/Type: 3/4 inch MNPT refer to Belimed document "MeTa Water TW Min: 29 Max: 87 psig X Pressure: Flex Requirement EN-US" **Operating Consumption:** Min: 2.0 Max: 10.6 gal/min Min: 8.0 Max: 9.1 gal *Consumption per Load: Utility: Electric Connection Type: Hard wire within junction box Voltage (Phase). 3 Phase Peak consumption occurs during the heating Voltage (Nominal) EL 208 VAC of water when the pump is active. Service Hard Wired Х Voltage (Frequency): 60 Hz disconnect provided by others per local code. Circuit Protection: 60 Amps Peak Consumption: 46.5 Amps Utility: **Data Port** Connection Type: RJ45 Receptacle Location: Preferred Ethernet port location is Connection Quantity: One (1) RJ45 Etnernet port per mach. DΡ Х in the enclosed service area of the Facility Wiring: Cat-5 or better washer/disinfector or within 5 ft of machine Final Connection: Patch cables for final conn. provided Port IP Setup: Each RJ45 requires static IP address **ESTIMATED EMISSIONS** Utility: **Open Drain** Connection Size: 2.0 inch DR Provide flush mounted floor sink and trap. 2" copper pipe Х Discharge Flow Rate: 30.0 gal/min Indirect Drain Connection Type: Medium: Air Exhaust Discharged air is at 100% humidity, others Connection Size: 5 inch OD must provide proper drainage upstream as Peak Flow Rate: 250 cfm ± 10% needed. Others to provide manual style EΧ Х Flex Minimum Duct Diameter: 5 inch manual damper at each exhaust stainless steel, galvanized steel, **Duct Materials** connection point. polyethylene, or aluminum (in order of rec. use): Medium: **Heat Radiation** Free Standing Machine. Variation due to program Radiation (Net): 500 W variability in Ao value, dry time, and dry temperatures. Radiation (Tolerance): +/- 200 W Medium. **Noise Radiation** Max. Radiation (Net): 65-72 dBA PHYSICAL SPECIFICATIONS Parameter: Carry-In Dimensions² Minimum door width 40" required for installation transport Height: 72.5 in ¹Machine alone Width: 35.5 in (i.e. removed from packaging) 37.0 in Length: Parameter: Weights Transport Weight: 1150 lbs Transport Weight = (Machine + Crating) Operating Weight = (Machine + Water) 1100 lbs Operating Weight: OPM-0130-13 HCAI NUMBER: * Values are for an "Instruments - General Instrument Cycle" with 888 detergent. Minimum consumption values are measured with an empty rack. Maximum consumption values are measured with a fully loaded rack. Values will vary with rack size, load size, utility inputs, detergents and cycle setup. Additional Information: For automated systems, additional utilities may be required. Consult site drawings for specific details. MNPT = Male Pipe Thread Maximum finished floor level tolerance is 1/4" for washer and conveyor area. All utility supplies and connections are to be provided by others, per local code. TS-WD290-09E_RevN

Beli /ued	CUT-WD290.09E	WD290.09 ELECTRIC	DRAWN BY:	JACOBSON
Infection Control	REV: L	WASHER/DISINFECTOR	SCALE:	N.T.S.
8351 Palmetto Commerce Parkway • Suite 101 Ladson, SC 29456 TEL: (800) 457-4117 WWW.BELIMED.COM	TECHNICAL SPECIFICATIONS	WD290E TECHNICAL SPECIFICATIONS	DATE: 5/3/2023	PAGE: 05 OF 05